



FM-DREAM FIXING FOR WALL HUNG WC AND BIDET

UNIVERSAL: ONE VERSION FOR ALL TYPES OF WALL HUNG SANITARYWARE SAFE: ALL LOADS ARE SUPPORTED BY STEEL COMPONENTS

RELIABLE: THE HIGH TORQUE IS GUARANTEED BY A HIGH SECTION COUPLING SCREW/STEEL PIN



pending

FLEXIBLE

Completely adaptable to the dimensions and tolerances of different types of sanitaryware

PROTECTS

Only plastic components come into contact with the ceramic

FAST

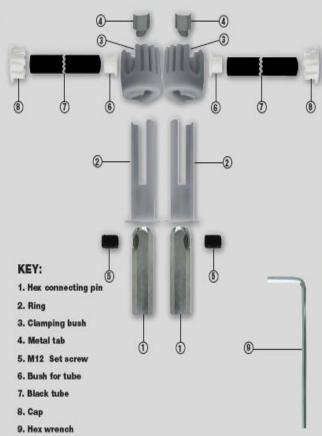
Reduced installation time

INVISIBLE

Totally invisible



FM-DREAM KIT composed of:



INSTALLATION:







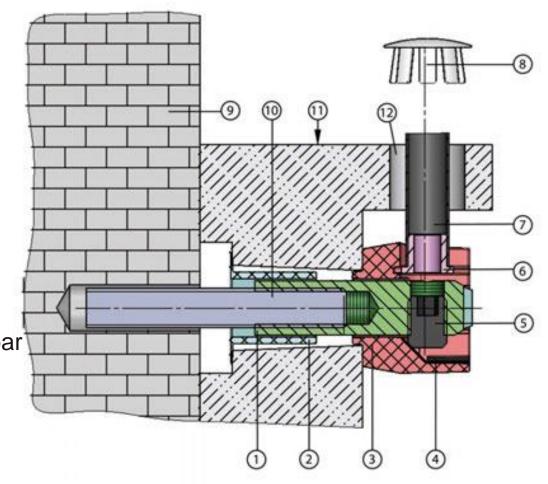


Four simple operations for reduced installation times.

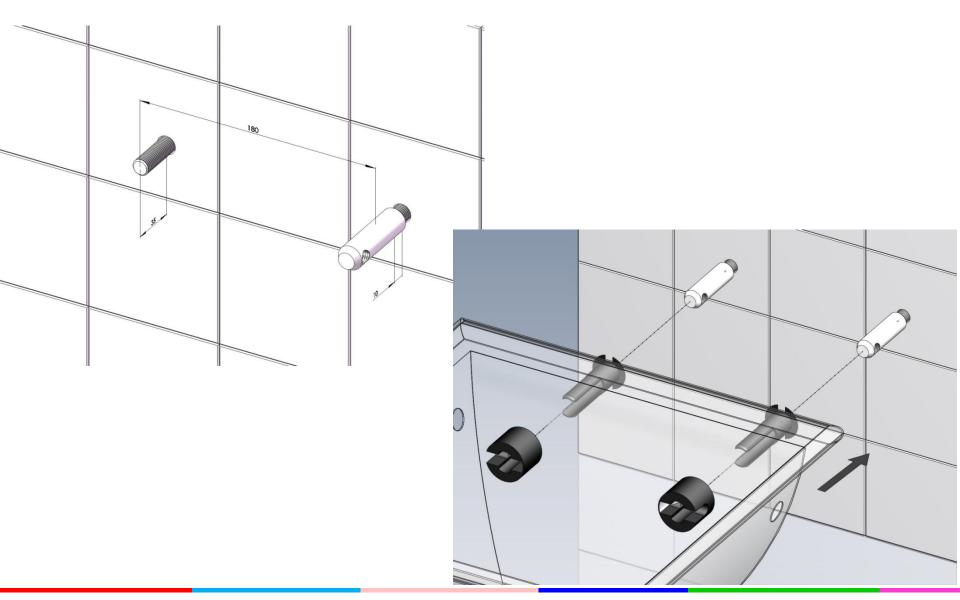


KEY:

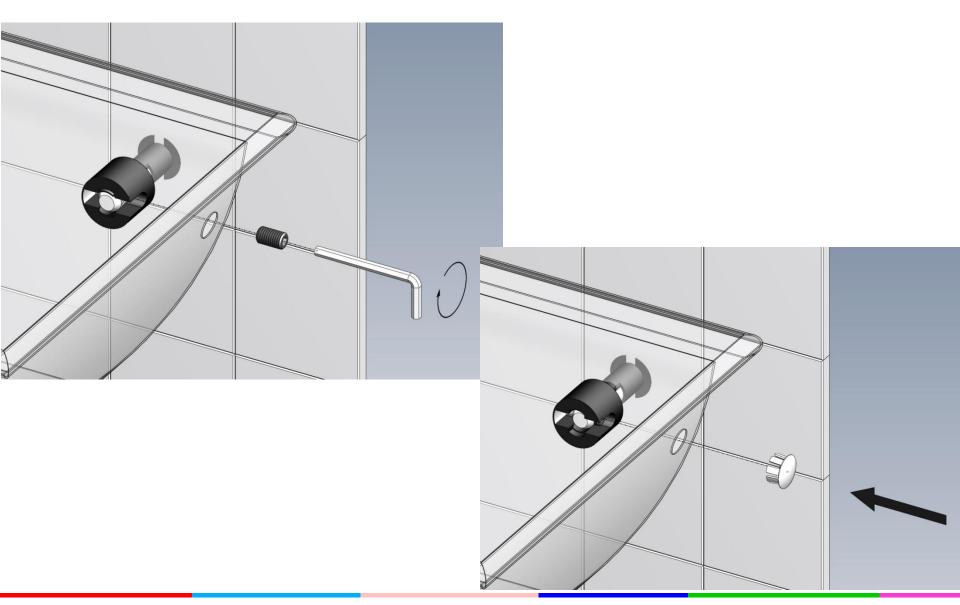
- 1. Hex connecting pin
- 2. Ring
- 3. Clamping bush
- 4. Metal tab
- 5. M12 Set screw
- 6. Bush for tube
- 7. Black tube
- 8. Cap
- 9. Wall
- 10. Preinstalled M12 threaded bar
- 11. Sanitary
- 12. Access side hole













COMPARISON WITH COMPETITORS

Fischer WB9N / WB9

FM DREAM compared to competitors

Universal application(Fischer's require different article types for different Wall hung sanitary ware)

1 fixing kit version for all types of wall-hung sanytaries

Saving installation time

High torque garanteed by coupling screw and steel pin (Fischer present a coupling steel screw on a threaded part)

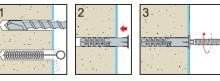


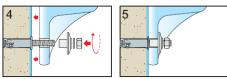
WASHBASIN AND BIDET WALL FIXING



- PRESERVES THE INTEGRITY: of the sanitary ware, the nylon bush prevents contact between the metal stud screw, nut and the sanitary ware preventing pressure which could otherwise break or spoil the surface.
- EXCELLENT PERFORMANCE: of the plug on most base materials
- WIDE RANGE: of sizes for the different fixings







- concrete
- solid brick
- honeycomb brick
- light weight honeycomb brick
- ense aggregate block
- hollow light aggregate block
- aerated concrete
- solid stone



